

# MOTOMAN MA2010

# Shielded Arc Welding with the MA-series



With its long arm, the 6-axis MOTOMAN MA2010 high-speed robot offers the greatest reach in its class (max. 2010 mm) and a high payload capacity of 10 kg. Despite the use of a heavy welding torch, it can thus move a long way into fixtures or work pieces.

The MOTOMAN MA2010 has been specially developed for welding thin work pieces using the front pull system or water-cooled welding torches.

With the extended hollow structure (diameter 50 mm) of the upper arm, this robot enables internal routing of the welding hose package, thereby increasing its service life and reducing interference contours.

With its streamlined design, the MOTOMAN MA2010 has a minimal footprint, enabling multiple manipulators to be lined up close together.

Furthermore, its fast motion sequences and high repeatability ensure high work piece output.

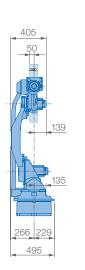
#### **KEY BENEFITS**

- Greatest reach in its class: 2010 mm
- High payload capacity: 10 kg
  - Enables the mounting of heavy water-cooled torches or front pull system
  - Specially developed for welding thin workpieces
- Hollow front arm:
- Diameter 50 mm
- Minimized interference contours
- Streamlined design
- High productivity



## MOTOMAN MA2010

View A



Please note wall mounting option:

Please note

range of B-axis Please note

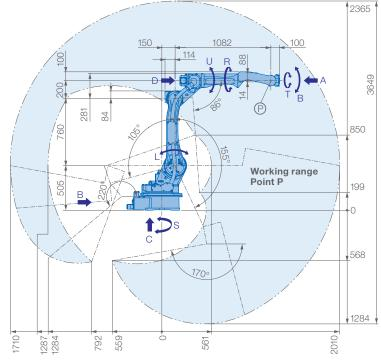
**tilted robot:** 0°–90° limitation of S-axis, details on request

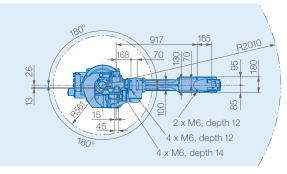
option:

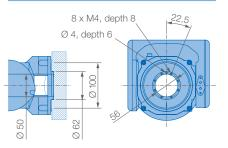
±30° S-axis limit

ceiling mounting

Please notice working







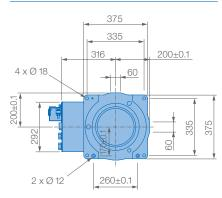
### View B



Welding power source terminal board (optional)

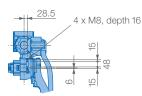
Internal user wiring connector Media connector

#### View C



Mounting options: Floor, ceiling, wall Protection class: IP54/67

#### View D



Specifications MA2010 (Type floor, wall: YR-MA2010-A00, type ceiling: YR-MA2010-A10)						
Axes	Maximum motion range [°]	Maximum speed [º/sec.]	Allowable moment [Nm]	Allowable moment of inertia [kg · m²]	Controlled axes	6
					Max. payload [kg]	10
s	±180	197	-	-	Repeatability [mm]	±0.08
L	+155/-105	190	-	-	Max. working range R [mm]	2010
U	+220/-170	210	-	-	Temperature [°C]	0 to +40
R	±150	410	22	0.65	Humidity [%]	20 – 80
в	A00: +90/-135 A10: +135/-90	410	22	0.65	Weight [kg]	280
т	±210	610	9.8	0.17	Power supply, average [KVA]	2

#### YASKAWA Europe GmbH

**Robotics Division** Yaskawastraße 1 85391 Allershausen Germany

Tel. +49 (0) 8166 90-0 robotics@yaskawa.eu.com www.yaskawa.eu.com

YR-MA2010-A00, YR-MA2010-A10 A-07-2018, A-Nr. 166334



All dimensions in mm. Technical data may be subject to change without previous notice. Please request detailed drawings at robotics@yaskawa.eu.com.